

date 05/23/2023

page 1 of 3

MODEL: SJ-3571N | DESCRIPTION: AUDIO JACK

FEATURES

- PCB mount
- stereo
- right angle with isolated DPDT switch
- non-threaded



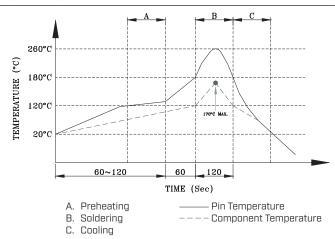


SPECIFICATIONS

| parameter | conditions/description | min | typ | max | units |
|----------------------------|--|-------|-----|-----------|-----------|
| rated input voltage | | | 12 | | Vdc |
| rated input current | | | | 1 | А |
| contact resistance | between terminal and mating plug between terminal in a closed circuit | | | 100 50 | $m\Omega$ |
| insulation resistance | at 500 Vdc | 100 | | | МΩ |
| voltage withstand | for 1 minute | | | 500 | Vac |
| insertion/withdrawal force | | 0.3 | | 3 | kg |
| operating temperature | | -25 | | 85 | °C |
| life | | 5,000 | | cycles | |
| flammability rating | UL94V-O | | | | |
| RoHS | Ves | | | | |

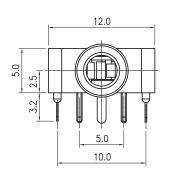
SOLDERABILITY

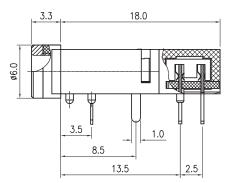
| parameter | conditions/description | min | typ | max | units |
|----------------|------------------------|-----|-----|-----|-------|
| wave soldering | for max 5 seconds | 255 | 260 | 265 | °C |



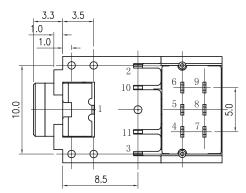
MECHANICAL DRAWING

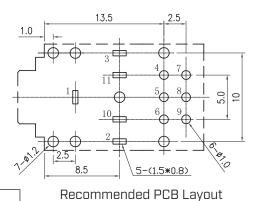
units: mm tolerance: X.X ±0.30 mm X.XX ±0.25 mm X.XXX ±0.20 mm PCB: ±0.10 mm unless otherwise specified





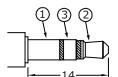
| DESCRIPTION | MATERIAL | PLATING/COLOR |
|-------------------------|---------------------------|---------------|
| terminal 1 | brass t=0.25 | CuSn |
| terminal 2 | stainless steel t=0.25 | CuSn |
| terminal 3 | stainless steel t=0.20 | CuSn |
| terminals 4~9 | brass t=0.35 | silver |
| terminals 10, 11 | brass t=0.35 | CuSn |
| bushing | copper alloy | CuSn |
| switch reed | compund silver copper | |
| switch/slide housing | PA66 (UL94V-0) | black |
| housing | PA66 (UL94V-0) | black |
| clip | copper alloy t=0.08 | |
| | | |





Top View

| | I | |
|-----------|--|--|
| Model No. | SJ-3571N | |
| | 01 03 011 010 010 02 | |
| SCHEMATIC | Plug | |
| | Plug 0 5 0 8 1 1 1 1 1 1 1 1 1 | |
| PIN | | |
| 1 | sleeve | |
| 2 | tip | |
| 3 | ring | |
| 10 | tip switch | |
| 11 | ring switch | |



Ø3.5 MATING PLUG

cuidevices.com

REVISION HISTORY

| rev. | description | date |
|------|--|------------|
| 1.0 | initial release | 03/01/2006 |
| 1.01 | new template applied | 02/22/2012 |
| 1.02 | changed material of terminal 2 to be stainless steel | 04/05/2016 |
| 1.03 | changed terminal plating to silver | 02/13/2019 |
| 1.04 | brand update | 10/10/2019 |
| 1.05 | updated bushing details on model SJ-3579AN | 03/02/2020 |
| 1.06 | discontinued models SJ-3570AN, SJ-3570BN, SJ-3579AN, & SJ-3579BN; logo, datasheet style update | 08/15/2022 |
| 1.07 | product reengineered for improved manufacturability and production yield, see PCN for details | 05/23/2023 |

The revision history provided is for informational purposes only and is believed to be accurate.



CUI Devices offers a one (1) year limited warranty. Complete warranty information is listed on our website.

CUI Devices reserves the right to make changes to the product at any time without notice. Information provided by CUI Devices is believed to be accurate and reliable. However, no responsibility is assumed by CUI Devices for its use, nor for any infringements of patents or other rights of third parties which may result from its use.

CUI Devices products are not authorized or warranted for use as critical components in equipment that requires an extremely high level of reliability. A critical component is any component of a life support device or system whose failure to perform can be reasonably expected to cause the failure of the life support device or system, or to affect its safety or effectiveness.